
Installation and maintenance manual





Dear Customer,

We would like to thank you for choosing an **ULTRAFLEX** product.

ULTRAFLEX has been a leader in steering systems for pleasure and professional boats for many years. **ULTRAFLEX** production is since ever synonimous of reliability and safety.

All **ULTRAFLEX** products are designed and manufactured to ensure the best performance. To ensure your safety and to maintain a high quality level, **ULTRAFLEX** products are guaranteed only if they are used with original spare parts.

ULTRAFLEX and **UFLEX** Quality Management Systems are certified CISQ-IQNet by the Italian Shipping Registry (RINA), in conformity with the UNI EN ISO 9001:2008 rule. **ULTRAFLEX** certification No. 6669/02/S (former 420/96). **UFLEX** certification No. 8875/03/S.

The quality management system involves all the company resources and processes starting from the design, in order to:

- ensure product quality to the customer;
- maintain and improve the quality standards constantly;
- pursue a continuous process improvement to meet the market needs and to increase the customer satisfaction

ULTRAFLEX Environmental Management System is certified CISQ-IQNet by the Italian Shipping Registry (RINA), in conformity with the UNI EN ISO 14001 rule. **ULTRAFLEX** certification No. EMS-1282/S.

Products for pleasure boats are constantly tested to check their conformity with the 2013/53/EU.

"ULTRAFLEX has over 80 years of experience in the marine industry and is a world leader in the production of mechanical, hydraulic and electronic steering systems, control boxes and steering wheels for any kind of pleasure, fishing or commercial boats.

The key factors which explain the increasing success of our products all over the world are the reliability of our products and the before and after sale service, the quality of the company organization and of the human resources and the continuous spending in research and development".



Installation and maintenance manual

TABLE OF CONTENTS 🤝

MANUAL USE AND SYMBOLS USED	4
INTRODUCTION	
WARRANTY	

SECTION 1 - PRODUCT DESCRIPTION

- DESCRIPTION OF THE PRODUCT AND WARNINGS FOR THE CORRECT USE 1.1
- 1.2 DIMENSIONS.....

SECTION 2 - TRANSPORT ľ.

2.1	GENERAL WARNINGS	7
2.2	PACKAGING CONTENTS	7

SECTION 3 - INSTALLATION

3.1	NECESSARY TOOLS	.8
3.2	HELM POSITIONING	.8
3,3	CONNECTION OF THE CABLE TO THE HELM	.8

SECTION 4 - SAFETY WARK

4.1	SAFETY RULES DURING INSTALLATION AND USE	10
4.2	CLOTHING	10

SECTION 5 - MAINTENANCE 5-0

5.1	ROUTINE MAINTENANCE	.11
5.2	EXTRAORDINARY MAINTENANCE	.11

SECTION 6 - DISMANTLING

6.1	DISMANTLING	1	1

//// ULTRAFLEX

1		1	ŀ					()													
• •	 •	•			•		 						•	•	•		•		•	•	•		•	•	•

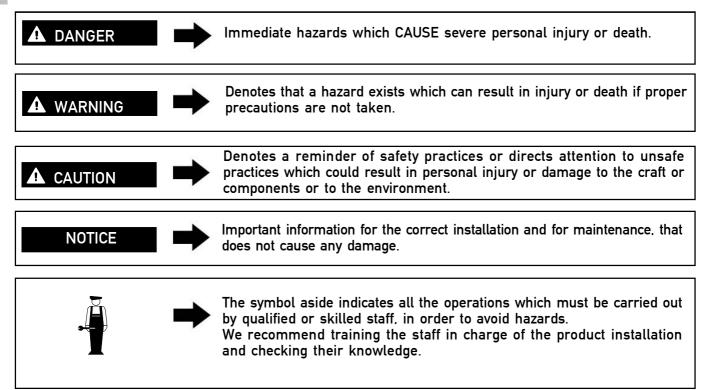
7

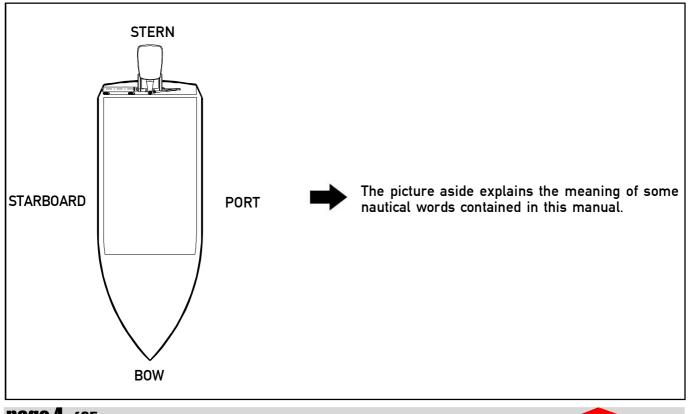
MANUAL USE AND SYMBOLS USED

THE INSTALLATION AND MAINTENANCE MANUAL is the document given with the product from its sale to its replacement and discharge. The manual is an important part of the product itself.

It is necessary to read carefully the manual, before ANY ACTIVITY involving the product, handling and unloading included.

In this manual the following symbols are used to ensure the user safety and to guarantee the correct operation of the product:





//// ULTRAFLEX

INTRODUCTION

This installation and maintenance manual represents an important part of the product and must be available to the people in charge of its use and maintenance.

The user must know the content of this manual.

ULTRAFLEX declines all responsibility for possible mistakes in this manual due to printing errors.

Apart from the essential features of the described product, **ULTRAFLEX** reserves the right to make those modifications, such as descriptions, details and illustrations, that are considered to be suitable for its improvement, or for design or sales requirements, at any moment and without being obliged to update this publication.

ALL RIGHTS ARE RESERVED. Publishing rights, trademarks, part numbers and pictures of **ULTRAFLEX** products included in this manual are **ULTRAFLEX** property.

Great care has been taken in collecting and checking the documentation contained in this manual to make it as complete and comprehensible as possible. Nothing contained in this manual can be interpreted as warranty either expressed or implied – including, not in a restricted way, the suitability warranty for any special purpose. Nothing contained in this manual can be interpreted as a modification or confirmation of the terms of any purchase contract.

To ensure the correct product and component operation, the product must be installed by qualified staff. In case of part damage or malfunction, please contact the qualified staff or our Technical Assistance Service.

UFLEX S.r.I.	North - South - Central America
Via Milite Ignoto,8A	UFLEX USA
16012 Busalla (GE)-Italy	6442 Parkland Drive
Ph.: +39.010.962.0239 (Italy)	Sarasota, FL 34243
Ph: +39.010.962.0244 (Abroad)	Ph.: +1.941.351.2628
Fax: +39.010.962.0333	Fax: +1.941.360.9171
Email: ut@ultraflexgroup.it	Email: uflex@uflexusa.com
www.ultraflexgroup.it	www.uflexusa.com

WARRANTY

ULTRAFLEX guarantees that its products are well designed and free from manufacturing and material defects, for a period of two years from the date of manufacturing.

For the products which are installed and used on working or commercial boats the warranty is limited to one year from the date of manufacturing.

If during this period the product proves to be defective due to improper materials and/or manufacture, the manufacturer will repair or replace the defective parts free of charge.

Direct or indirect damage is not covered by this warranty. In particular the company is not responsible and this warranty will not cover the damage resulting from incorrect installation or use of the product (except for replacement or repair of defective parts according to the conditions and terms above).

This warranty does not cover the products installed on race boats or boats used in competitions.

The descriptions and illustrations contained in this manual should be used as general reference only.

For any further information please contact our Technical Assistance Service.

ULTRAFLEX steering system components are marked CC according to the Directive 2013/53/EU.

We remind you that only CC marked steering systems must be used on the boats marked CC. We inform you that the **ULTRAFLEX** warranty is null if some **ULTRAFLEX** components are installed on a steering system together with products of other brands.



*W***ULTRAFLEX**

DESCRIPTION OF THE PRODUCT

1.1 Description of the product and warnings for the correct use

T73NRFC and T74NRFC mechanical steering systems are designed to control boats equipped with outboard, inboard or non power assisted stern drive engines. Steering system T73NRFC is used for single cable steering helms, while steering system T74NRFC is used for dual cable steering helms. Both systems must be used with **ULTRAFLEX** M66 steering cables.

T73NRFC and T74NRFC steering systems use a Planetary Gear Design: three satellite gears rotate on their axis and at the same time rotate around the central helm axis. This allows for equal distribution of engine torque over three points of the central gear, dividing and balancing the system loads. The benefits of this special design are increased system longevity, increased efficiency and less engine feedback compared to single pinion gear helms.

T73NRFC and T74NRFC steering systems are also equipped with a non-reversible system. It is made up of a special patented device which allows the helm shaft to lock until turned by the driver, maintaining the boat direction and neutralizing the feedback loads on the steering cable. The Ultraflex non-reversible mechanism makes driving a boat safer and easier.



WARNING


DO NOT USE ON POWER ASSISTED ENGINES.

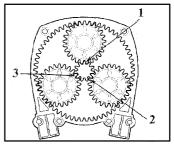
WARNING

T73NRFC steering system is not to be used on boats equipped with engines that exceed the maximum horsepower rating of the boat and/or the speed of 50 knots (57.5 mph). In case of engines which exceed the speed of 50 knots, it is advisable to use T74NRFC dual steering system.

DANGER

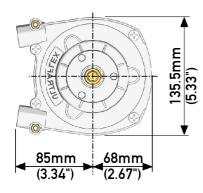
DO NOT DISASSEMBLE ANY PART OF THE HELM DURING THE INSTALLATION OF THE CABLE. THE DISASSEMBLY OF THE COMPONENTS CAN GENERALLY CAUSE SERIOUS DAMAGE TO OBJECTS OR PEOPLE. THIS PROCEDURE CAUSES THE WARRANTY LOSS OF THE PRODUCT.

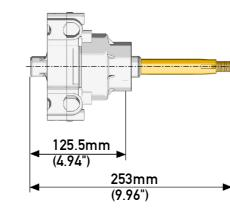


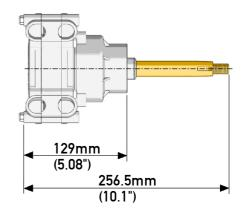


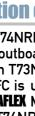
1.2 Dimensions


The following pictures show the dimensions of T73NRFC and T74NRFC steering systems.













/// ULTRAFLEX

2 TRANSPORT

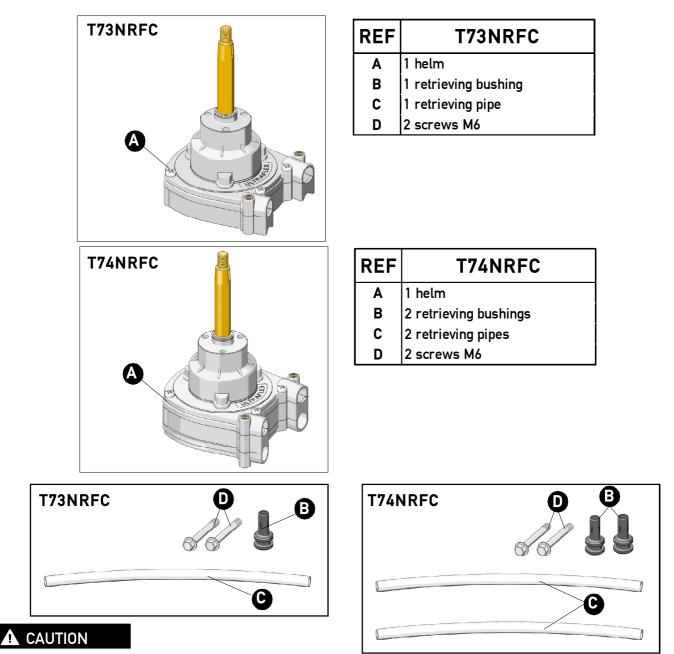
2.1 General warnings

The product weight with its packaging is 2kg (4.4 pounds); therefore, it can be manually handled.

The staff in charge of handling must wear protective gloves and safety shoes.

2.2 Packaging contents

Before using the equipment check that the product has not been damaged during transport or storage. Also make sure that all the standard components are in the packaging (see list). In case of damage, notify the claim to the forwarder and inform the supplier.




The packaging must be disposed of according to the existing laws.



//// ULTRAFLEX

٦

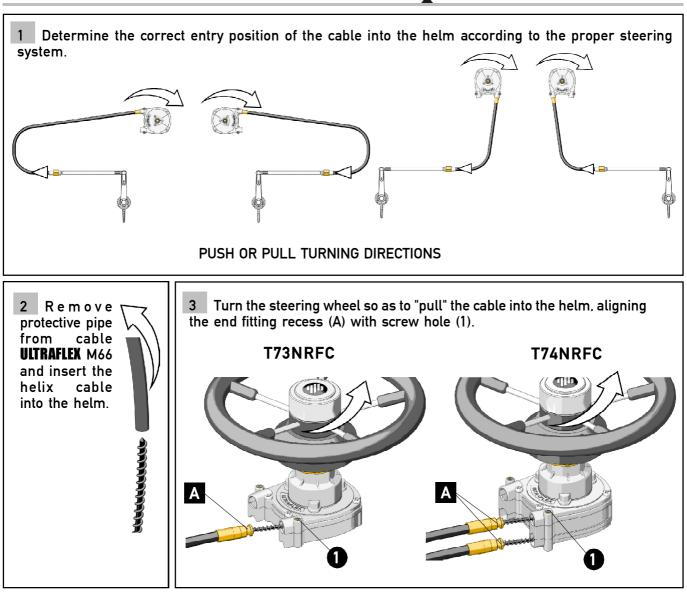
3 INSTALLATION



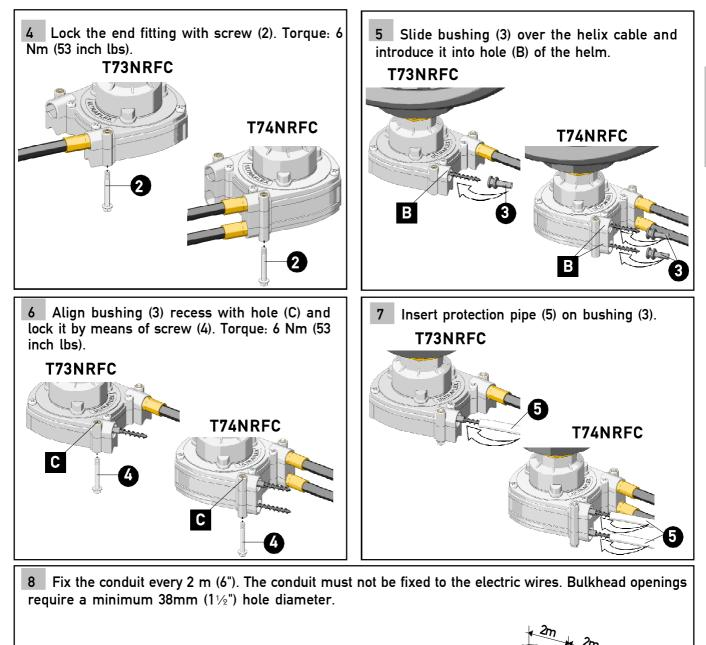
3.2 Helm positioning

To install the helm on the boat, please refer to the assembly instructions supplied with **ULTRAFLEX** X34 and X35 bezel kits. $\overline{\nabla}$

3.3 Connection of the cable to the helm



/// ULTRAFLEX



DANGER

Prevent any dust or foreign material from contacting the cable end to avoid damages to the helm.

DANGER

Make sure the conduit does not enter in contact with cutting edges that could damage it.

DANGER

This control must be carried out before the boat is operated in the water.

9 Make sure the direction of the steering wheel rotation corresponds to the boat direction.

T73NRFC-T74NRFC STEERING SYSTEMS - **JAGE 9 of 35**

*W*ULTRAFLEX

4 SAFETY WARNINGS

This section shows the safety rules which must be followed for the correct equipment operation. We recommend reading carefully this section and also the other manuals supplied with the steering system components.

4.1 Safety rules during installation and use

OBSERVE STRICTLY the following safety rules:

ULTRAFLEX declines all responsibility in case the user does not follow these rules and it is not responsible for negligence while using the system.

A DANGER

- DO NOT PUT YOUR HANDS BETWEEN MOVING PARTS.
- Do not disable the safety devices.
- Do not modify or add devices to the system, without **ULTRAFLEX** written authorisation or technical intervention which will prove the modification in the report.
- Do not use this equipment for a purpose different from the one it has been designed for, which is specified in the installation and maintenance manual.
- Do not let unskilled staff perform the installation.

- During installation, keep the system clean, to prevent any foreign body to damage it. Even the smallest object could cause permanent but not immediately perceivable damages.
- Avoid cable bends 200 mm (8").
- Avoid contact of cables with sharpened edges.
- Avoid contact with sources of heat.

4.2 Clothing

During installation, inspection or maintenance, IT IS STRICTLY FORBIDDEN to wear necklaces, bracelets or clothes which could get caught in the moving parts.

*W***ULTRAFLEX** 5 MAINTENANCE

5.1 Routine maintenance

 \sum

Poor installation and maintenance may result in loss of steering and cause property damage and/or personal injury. Maintenance requirements change according to climate, frequency and the use. Inspections are necessary at least every year and must be carried out by specialized marine technicians. Carry out the following maintenance operations:

- Periodically wash with water and soap the components removing any salt deposit.
- Every month check and if necessary tighten all the nuts fastening the system.

DANGER

Release or separation of one of the fasteners can cause failure of steering system resulting in property damage, injury or death.

- Periodically check the absence of corrosion on the metal parts of the cable end fittings and of abrasions on the conduit.
- Replace the damaged parts that could compromise the steering system integrity.

5.2 Extraordinary maintenance 🔊

Technical Support

For any information or for assistance with unusual applications please contact our technical support staff (See paragraph "Introduction").

6 DISMANTLING

6.1 Dismantling

When for any reason, the system is put out of service, it is necessary to follow some rules in order to respect the environment.

Conduits, pipelines, plastic or non-metallic components must be disassembled and disposed of separately.



*W*ULTRAFLEX

NOTES